Grant Writing: Top 10 Tips for Writing Grant Applications

Gray Barton Director, Office of Problem-Solving Courts



WHO MOVED MY CHEESE?



Sniff




Scurry























 Know what the problems is you are trying to address.

- 2. Present a logical Solution to the Problem
 - What are you going to do?
 - Who is going to benefit?
 - When is the work going to happen?
 - Why is it essential that the program needs to be solved?





3. Clarity

- Let them know what you are doing
- Present a solid plan and highlight your skills and experience
- Should not be filled with jargon and acronyms
 If requiring renewal funds
 Clearly state what has been accomplished already
 Why continued funding is peeded
 - Why continued funding is needed


5. Develop clear goals and measurable outcomes that,

- If accomplished will provide evidence of the success of your work.
- **6**. Justification



Make sure the budget and the proposal narrative are clearly about the same project AND use the same language.

Everything in the budget request should be reflected in the narrative



- z. Read EVERYTHING
 - NOFA
 - Grant Conditions and Special Grant Conditions
 - Application Instructions
- *Be responsive to all the questions that are asked.*

9. Summary

Keep project summary brief
 This is only about what you will be doing, not why it should be funded.
 Final Chock

10. Final Check
 Spelling, Budget, Content

 Have someone not familiar with he project read your application before you submit it.
 Make sure you have everything included in your application.

Bonus Tip!



Ask For Help

EARLY!

Questions?

