ELEVATOR



(EL-02) P3 - Fixed Camera - Not working - Camera inside of elevator

EXTERIOR



 $(E\mbox{-}01)$ ENTRANCE GATE - Fixed Camera - Freezes or Goes In and Out - Diagonal from gate in rear of building




(E-02) LOADING DOCK 151 – Fixed Camera – Not working - Above left coming out of the loading dock doors



(E-04) SALLYPORT ENTRANCE - Fixed Camera- Not working - Above AC unit



(E-06) SOUTH FACE - PTZ Camera - Not working - Along Vinson St, camera on the left, closes to ramp, under the window




(E-12) NORTHWEST CORNER - PTZ Camera – Broken facing down – Along E. Jefferson St towards N. Washington St on the corner of the building above trees

1^{ST} FLOOR




(1-04) ELEVATOR LOBBY 110 - PTZ Camera – Not working - Next to Stairwell #1 and Public Restrooms




(1-08) MAGOMETER GRAND HALL 101- Fixed Camera - Bug/Dirt in camera and obstructs some of the view - Above Bailiffs/Metal Detector

4TH FLOOR



(4-01) ELEVATOR LOBBY 401 $\,$ - PTZ Camera - Not working - Next to Stairwell #1 and Public Restrooms

6th FLOOR



(6-01) ELEVATOR LOBBY 601 - PTZ Camera - Blurry - Next to Stairwell #1 and Public Restrooms

<u>DETENTION AREA - 1ST FLOOR</u>



(D-03) CORRIDOR 153B - Fixed Camera – Not working - Dayroom Hallway, camera is next to door leading outside to the ramp



- (D-13) HOLDING CELL 168 Fixed Camera Camera is pointed up
- (D-16) HOLDING CELL 171B Fixed Camera Not working
- (D-20) HOLDING CELL 176B Fixed Camera Not working
- (D-21) HOLDING CELL 177 Fixed Camera Blurry
- (D-17) HOLDING CELL 173 Fixed Camera Adjustment needed for better view of cell
- (D-19) HOLDING CELL 175 Fixed Camera Adjustment needed for better view of cell
- (D-22) HOLDING CELL 179 Fixed Camera Adjustment needed for better view of cell