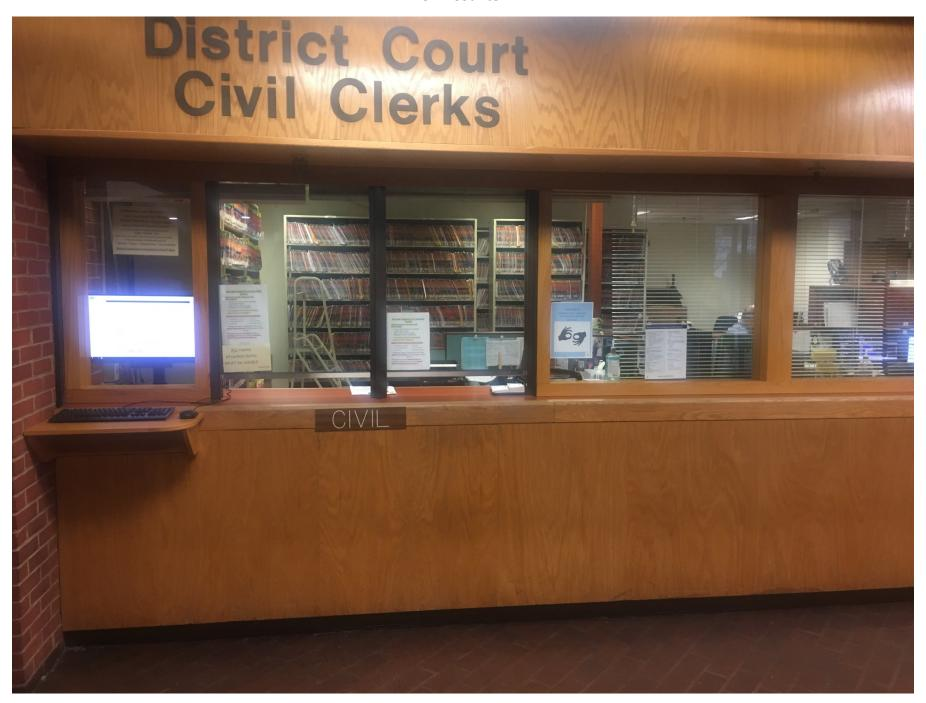
## **Civil Front Counter**

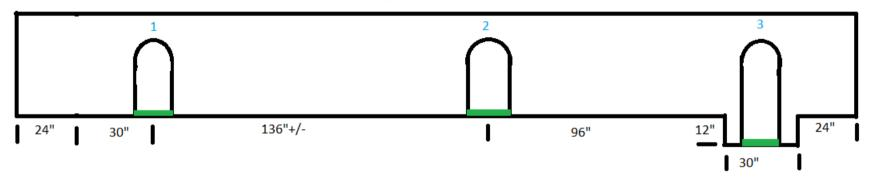


# **Civil Cashier Window**






340"



transaction window numbers are in blue

Windows 1, 2 and 3 get speak around arches, 1&2 are 16"w x 32"h, #3 will be 16"w and approx. 44"h. back panel arches should be 4" wider on sides and top. All 3 arch tops should be same finished height. each window will get a 16"x8"x2 3/4" deal tray

### **Criminal Traffic All Windows**



## **Criminal Traffic Cashier**



### **Criminal Traffic Counters**



# **Criminal Traffic**



## **Criminal Traffic Window 1**



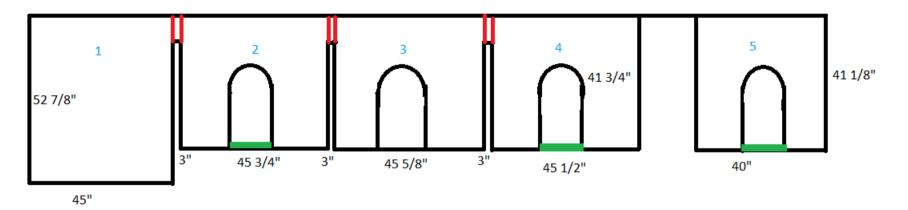
# **Criminal Traffic Window 2**



# Criminal Traffic Windows 1 & 2



#### Criminal/traffic windows



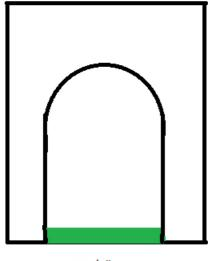
the areas in red are openings that will need to be filled in with frame material 3"w x 8"h

windows 2, 4 and 5 get a 16"x8"x2 3/4" deal tray

transaction window numbers are in blue

windows 2, 3, 4, and 5 get speak around arches 16"w x 32"h, back panel arches should be 4" wider on sides and top

#### Judges Admin



43 7/8"

window will get a 16"x8"x2 3/4" deal tray

window will get a speak around arch 16"wx32"h, back panel arch should be 4"wider on sides and top

27 1/4"

**Judges Administration Window** 



### **Public Access Window**

